
Children & mRNA - 7 year old Brazilian boy died after 1st Pfizer COVID-19 mRNA Vaccine - his little heart destroyed with inflammation & clots (published Feb.13, 2024). I write to Alberta Premier.



On autopsy, external examination showed anasarca and increased abdominal volume. The internal organs showed diffuse edema, including the brain, with pleural, pericardial, and peritoneal cavitary effusion. The heart exhibited a granular, opaque, whitish external surface, akin to fibrin deposits on the pericardium (Figure 1).

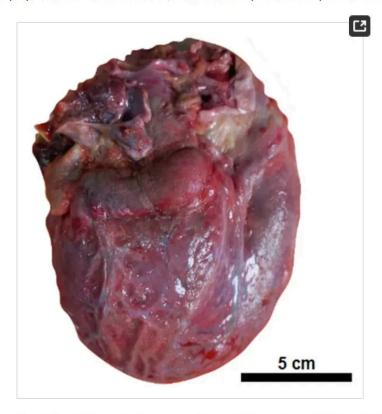


Figure 1. Pericarditis. Globose heart with an opaque external surface covered in fine granulation and fibrinous debris.

The myocardium had a soft consistency, alternating between pale and hemorrhagic areas, while the valves remained preserved. Microscopy revealed disseminated vascular thromboembolism. The macroscopic and microscopic findings of the main organs are reported below (Table 2, Figure 2, Figure 3 and Figure 4).

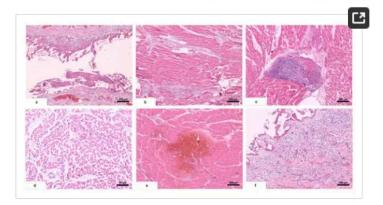


Figure 2. Histological alterations in the heart. (a) Pericarditis: fibrin deposition in the pericardium and lymphocytic infiltrate. (b) Myocarditis: inflammatory infiltrate concentrated in intermyocardial fibrotic tracts, with focal extension to cardiac fibers. (c) Foci of mixed inflammatory aggregate in the myocardium: plasma cells, lymphocytes, and neutrophils. (d) Subendocardial necrosis: myocardial fibers with eosinophilic and vacuolized cytoplasm and absent nuclei. (e) Myocardial hemorrhage. (f) Focal endocarditis: discrete mixed inflammatory infiltrate in the endocardium with fibrin deposition.

Children continue to be killed by COVID-19 mRNA Vaccines.

A new paper from Brazil documents the youngest Pfizer mRNA Vaccine myocarditis death yet, a 7 year old boy.

I have written a letter to Alberta Premier Danielle Smith, urging her to immediately halt COVID-19 Vaccines in children of all ages.

Hi info@freedomdefenseresourcecenter.com
Keep reading with a 7-day free trial

Subscribe to **COVID Intel - by Dr. William Makis** to keep reading this post and get 7 days of free access to the full post archives.

Start trial

Already a paid subscriber? Switch accounts

© 2024 Dr. William Makis MD \cdot <u>Privacy</u> \cdot <u>Terms</u> \cdot <u>Collection notice</u> <u>Substack</u> is the home for great culture